

ENERG\*



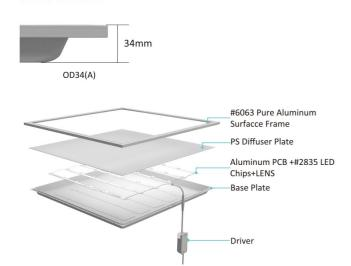
· Meeting Room

· Factory & Office

### Application

- Hotel
- · Commercial Purpose
- · School Other lighting location
- Hospital · Residential & Institution

## Instruction



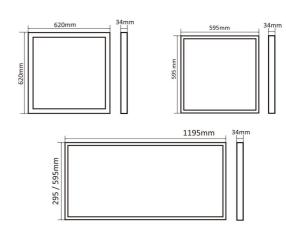
# 27W 4000LM EPREL2.0 "D"

- TOWNSHIP OF CE MASS
- Never Turn Yellow

Cost Effective

- · Driver: Philips Flicker Free
- Long Lifespan:5-7 Years Warranty
- High Strength Aluminum Alloy Frame, more Stronger High Luminous Efficiency-up To 150lm/w And Ugr<19</li>

## **Dimensions**



#### **Application**







#### Photoelectric

Single Batten Datasheet

Model Number:	Power	Dimension	Input	Luminous Efficiency	Lumens Output	Ra	LED	Beam Angle
GLM-BPL6060A-27W	27W	595*595*34mm	200-240V	150LM/W	4000LM	80	2835	90°/120°
GLM-BPL6262A-27W	27W	620*620*34mm	200-240V	150LM/W	4000LM	80	2835	90°/120°
GLM-BPL12030A-27W	27W	1195*295*34mm	200-240V	140LM/W	3800LM	80	2835	90°/120°
GLM-BPL12060A-40W	40W	1195*595*34mm	200-240V	150LM/W	6000LM	80	2835	90°/120°

\*Specifications using 5700K and subject to change. All parameters +/- 10%.

\*The total lumen for UGR producs will be lower 8% than normal products.

\*Available 3W on a per project basis0.

www.gleamia.net

# Gleamia Back-Lit Panel 150LM/W

## **Electrical Driv**

50Hz	
DC30-42V	
EN55015   EN550221   IEC61347-1	
>0.9	
<20%	
>88%	
Philips	
Surge   Short Circuit   Over Voltage   Over Current   Over Ten	
Minimum MTBF 50,000 hours at 100% load & 40°C	

Operating Temperature	-20°C ~ 50 °C
Storage Temperature	-20°C ~ 60 °C
Operating Humidity	90% Rh or below(@-20°C~40°C)
Application Area	Indoors
Lifespan	50,000 Hrs
1	,

3000K/4000K/5000K/5700K







2835

80







## **Product Description**

#### SanAn Chips and Lens sanan chips use pure gold wire and

pure copper bracket, with more stable heat dissipation. The uniform light distribution makes the LED with larger heat dissipation area, and lifespan is up to 7 years. The lens is made form acrylic material, which makes the light more uniform

and soft.

#### Philips Flicker Free, high efficiency, PF>0.9, THD<20%, 5 years warranty.

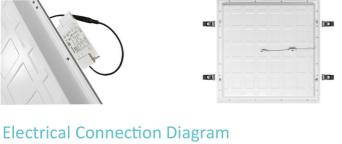
**Isolated Driver** 





#### The back board is made of steel, which will absorb a large portion of heat created by

the leds, film laminated surface helps it to be insulated from current, safe for use. Lay in and Recessed way for your option.



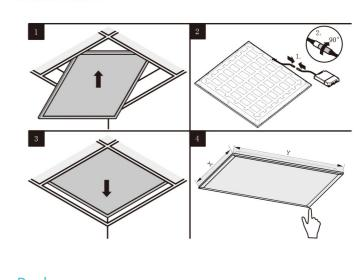
# Installation

Color Accuracy(CRI)


Color Temperature

Light source

LED Type



## **Package**



0				
Item No	Outer Carton (L*W*H)	Q'ty/CTN	G.W/CTN	QTY / 40GP
GLM-BPL6060A-27W	660*260*670mm	6PCS	12.7kg	3500PCS
GLM-BPL6262A-27W	680*260*690mm	6PCS	13.6kg	3500PCS
GLM-BPL12030A-27W	1260*260*370mm	6PCS	13.1kg	3400PCS
GLM-BPL12060A-40W	1260*260*670mm	6PCS	26.4kg	1800PCS